


European Research Area

Progress Report **2013**



EUROPEAN COMMISSION

Directorate-General for Research and Innovation Directorate B – European Research Area Unit B1 – ERA Policy

Contact: Daniel Deybe

European Commission B-1049 Brussels

Tel. +32 229 86656 Fax +32 229 61663

E-mail: Daniel.Deybe@ec.europa.eu

European Research Area

Progress Report 2013

accompanied by Facts and Figures 2013

EUROPE DIRECT is a service to help you find answers to your questions about the European Union.

Freephone number (*):

00 800 6 7 8 9 10 11

(*) Certain mobile telephone operators do not allow access to 00 800 numbers or these calls may be billed.

LEGAL NOTICE

Neither the European Commission nor any person acting on behalf of the Commission is responsible for the use which might be made of the following information.

More information on the European Union is available on the Internet (http://europa.eu).

Cataloguing data can be found at the end of this publication.

Luxembourg: Publications Office of the European Union, 2013

ISBN 978-92-79-32913-5 doi:10.2777/3450

© European Union, 2013

Reproduction is authorised provided the source is acknowledged.

Cover image: © Anton Balazh, #41572179, 2012. Source: Fotolia.com



Brussels, 20.9.2013 COM(2013) 637 final

REPORT FROM THE COMMISSION TO THE COUNCIL AND THE EUROPEAN PARLIAMENT

EUROPEAN RESEARCH AREA PROGRESS REPORT 2013

(Text with EEA relevance)

{SWD(2013) 333 final}

EN EN

REPORT FROM THE COMMISSION TO THE COUNCIL AND THE EUROPEAN PARLIAMENT

EUROPEAN RESEARCH AREA PROGRESS REPORT 2013

(Text with EEA relevance)

1. Introduction

ERA reforms as a strategic contribution to growth and jobs

Reforms of national research systems are at the heart of the European Research Area (ERA). More effective national research systems, together with Horizon 2020 which will be exemplary on delivering on all ERA priorities, will help to provide answers to the European societal challenges ahead. ERA reforms are even more urgent in the context of the recent economic and financial crisis which requires rapid, efficient and growth-generating solutions.

European research is key to ensure the future competitiveness of our economies and generate economic growth, as acknowledged by all Member States when adopting the 3% of GDP target of investing in research and development. While private investment in research is crucial for achieving the target, national authorities should provide for structural reforms to increase such investment. Research is an essential component of the European Semester process in which Member States identify their national budgetary and economic reforms.

As a strategic contribution to the Europe 2020 strategy¹ and notably smart growth in Europe, on 17 July 2012 the European Commission adopted the Communication on 'A Reinforced European Research Area partnership for Growth and Jobs². It called for urgent structural changes across Europe in a partnership between Member States, Stakeholder Organisations and the Commission for a timely delivery of concrete measures to increase the level of excellence of Europe's public research system.

Strong political steer is needed within the European Semester

The ERA reforms must be rooted in the governance cycle of the European semester in order to set national research policies in the broader economic context. As recognised by the Council³, Member States are invited "to identify the national reforms and actions needed for achieving the ERA in the context of the Innovation Union, according to their national specificities, and to present these reforms and their subsequent implementation when reporting on national ERA measures, where appropriate in the National Reform Programmes starting from the 2013 European Semester". A strong political steer at the European Union level, involving Associated Countries where appropriate, is crucial to ensure the development of a fully functioning ERA.

The Research and Innovation landscape in Europe is diverse, featured by different institutional paths and governance structures. Member States and regions should reform their research systems according to their own strengths and national specificities. In the 2013 European Semester cycle, several Member States have already included a dedicated ERA section or referred indirectly to ERA in their National Reform Programmes (NRP).

COM(2010) 2020 final

² COM(2012)392 final

³ C 17649/12, RECH 467, COMPET 773

The ERA Communication has been endorsed by the Council⁴ and welcomed by the European Parliament⁵. The need to address ERA as a 'priority objective for facilitating growth and economic, social and cultural development in the EU, as well as scientific excellence and cohesion between the Member States, regions and societies' has also been recognised by the European Economic and Social Committee (EESC) and the Committee of the Regions (CoR).

Strengthened involvement of ERA stakeholders

Research stakeholders play a decisive role in building up a strong ERA Partnership. They know best the difficulties researchers are encountering in access to, progression and conduct of scientific careers. While Member States should create the favourable policy environment for ERA to flourish, research funding organisations and research performing organisations should take responsibility for implementing ERA in their daily business.

The five European research Stakeholders' Organisations with which the Commission has signed a Joint Statement, followed by four Memoranda of Understanding and one unilateral statement, on the same day as the adoption of the ERA Communication⁷, committed to call on their members to make sizeable progress in the relevant ERA priority areas by the end of 2013 and to deliver a concise Progress Report by December 2013

A stakeholder platform has been set up by the Commission to follow-up on the implementation on the commitments, exchange information and to address common issues.

The first ERA Progress Report

The ERA Progress Report 2013 presents for the first time an overview on the political context, steps taken and first achievements in the 28 Member States as well as in a number of Associated Countries⁸. The Staff Working Document accompanying this report, ERA Facts and Figures, presents factual information at both national and European level for the ERA priorities. It provides a baseline preparing an in-depth assessment of progress on ERA in 2014.

ERA structural reforms and policy making can only be based on a robust monitoring system providing accurate information on national policies and on their implementation by research funding and research performing organisations. The ERA monitoring mechanism is an evolving process which is built in close collaboration with the Member States and Stakeholder Organisations. Further improvements will be made, including on methodology and the quality of data.

2. ANALYSIS OF THE FIRST ERA PROGRESS REPORT: MAIN RESULTS AND GENERAL TRENDS

In a context of continuous pressure on national R&D budgets, ERA structural reforms should help use limited resources more efficiently and therefore maximise the return on investment in research while increasing its effectiveness at national and EU level.

EFFECTIVENESS OF NATIONAL RESEARCH SYSTEMS

_

idem. It also pleads for "monitoring of ERA progress in close connection with the European Semester, as well as top-level steering by the Council (...)"

⁵ ITRE Committee 19/6/2012

⁶ EESC INT/662-CES2075-2012_00_00_TRA_AC and OJ 2013/C 62/4

EARTO, EUA, LERU, NordForsk, Science Europe. One year later, CESAER joined the Partnership by an unilateral statement

³ Associated Countries (Switzerland, Iceland and Norway) have been analysed on the basis of their voluntary contributions

Competitive research funding contributes to the efficiency of public money invested in research. Whether competition is ensured through open calls or by allocating funds based on performance, it induces organisational changes and enhances the quality and worldwide recognition of institutions and their researchers. The share of competitive funding and of performance based institutional funding is increasing in Europe. Likewise, a majority of Member States increasingly apply the core principles of international peer review⁹ and several use foreign peer reviewers to seek greater independence in evaluations, or to raise domestic standards, while adjusting the process to the specificities of the field and national context. This is also the case at European level, where international peer expertise is the core principle of funding allocation in the Framework Programmes (FPs).

While the balance between competitive and non-competitive funding is a matter of national choice, competitive funding and performance based institutional assessments should be at the core of research funding decisions in Member States, applying the core principles of international peer-review.

TRANSNATIONAL COOPERATION

Europe needs critical mass to efficiently address grand challenges and to make the best use of available resources in Europe. Joint activities allow to mobilise cross-border complementarities to avoid unnecessary duplication of efforts, to exploit synergies and to carry out large scale research that cannot be addressed by a single country.

The EU Framework Programme is the most powerful instrument supporting transnational cooperation of research teams among the Member States and Associated Countries¹¹. Importantly, it also strengthens transnational coordination of national research programmes through the numerous ERA-Net coordination schemes. FP7 supported new large scale initiatives:

- 5 Article 185 Initiatives were launched, one of which involves all 28 Member States.
 In July 2013, the Commission proposed to amplify and strengthen them, mobilizing some 3500 M€in total, of which some 1400 M€through Horizon 2020¹² and
- 10 Joint Programming Initiatives have been launched since 2009. Five of them now have joint Strategic Research Agendas and seven of them have launched or planned joint calls.
- Furthermore a number of significant Inter-governmental Organisations play an important role in support of transnational cooperation through co-ordinating and funding research on an intra-European and international level. For instance with the strong support of their Member States, the European Inter-governmental Research Organisations¹³ that are members of EIROforum, provide some of the best research infrastructures in the world. Aligning the scientific community's needs and Member States' support is a key component to the success of the EIROforum.

Several Member States' research funding agencies have bilateral or multilateral agreements or specific transnational cooperation models such as the Lead Agency procedure¹⁴. However, most of those initiatives are bottom up and of limited size. The Framework Programme and

http://ec.europa.eu/research/era/docs/en/voluntary_guidelines.pdf

Commission Staff Working document (CSWD)"ERA Facts and Figures", p. 14-15.

MS received approximately €29,4 billion and AC €2.9 billion of EC contribution in 2007-2012

¹² COM(2013) 494 final

¹³ CERN, EFDA-JET, EMBL, ESA, ESO, ESRF, European XFEL and ILL

¹⁴ CSWD "ERA Facts and Figures", p. 17.

European Space Agency funding excluded, less than 1% of national public research and development funding is spent on transnational research in Europe, and initiatives towards increased interoperability of national research programmes are still relatively scarce¹⁵.

In order to achieve higher impact of research with the limited public research funds available, it is essential not only to open transnational funding, but mainly to strategically align different sources of national and other funds at EU level. Some Member States have adopted national strategies taking into account the joint priorities agreed in Horizon 2020 or in the Strategic Research Agenda of the Joint Programming Initiatives in which they participate. The level of alignment is however too low to solve the major societal challenges that Europe has to face.

Member States should better align national research programmes in order to implement commonly agreed strategic research agendas in the context of joint programming. They should also improve interoperability between national programmes in order to facilitate further cross border research cooperation.

As a consequence of a joint programme by Member States, more researchers can collaborate in nationally funded transnational research activities that address major societal challenges, as is demonstrated for example in the European Energy Research Alliances of the SET Plan¹⁶.

RESEARCH INFRASTRUCTURES

Recent mapping exercises¹⁷ have demonstrated the large number of research infrastructures throughout Europe and have made the landscape more transparent. The ERA monitoring also shows that the conditions for cross-border access to research infrastructures are not always reported and harmonised amongst Member States.

There is a need for more transparency of the conditions for transnational access to research infrastructures.

Horizon 2020 will continue to integrate and open up key existing national research infrastructures of pan-European and regional interest to all European researchers, from both academia and industry, and to ensure their optimal use and joint development. The European Strategy Forum on Research Infrastructures (ESFRI) is a successful example of a strategic instrument to develop the scientific integration of Europe. Together, the Commission and the Member States are making progress in the implementation of the Innovation Union commitment to complete or launch, by 2015, 60% of the 48 priority infrastructures as identified in 2010 by the ESFRI. The increased use of the ERIC regulation for setting up European RIs is a good illustration of an instrument leading to more comparable governance structures and clear access conditions.

National financial commitments remain crucial to support a long term vision and participation in global research infrastructures of European interest, even more so in times of economic crisis. Almost two thirds of the Member States have developed national research infrastructure roadmaps¹⁸, which contribute to the defragmentation of the research infrastructures landscape in Europe. There is, however, still scope for better alignment with the ESFRI roadmap. Horizon 2020 will continue to facilitate and support the preparation, implementation, long-term sustainability and efficient operation of the research infrastructures identified by ESFRI and other world-class research infrastructures.

CSWD "ERA Facts and Figures", p. 18

1 4

JOREP Study (Joint & Open Research European Programmes) for the European Commission, 2013 COM(2007) 723 final

e.g. Research Infrastructures in ERA, ESF member organisation forum, March 2013

Member States should address financial, management and political barriers for the development and implementation of research infrastructures. They should align research infrastructures roadmaps and coordinate their development.

The European Commission will develop a Charter for cross border access to, and use of, research infrastructures in order to achieve more transparency and harmonised conditions for transnational access to research infrastructures.

OPEN LABOUR MARKET FOR RESEARCHERS

A genuinely open and attractive European labour market for researchers is an essential factor for the completion of ERA.

Open, transparent and merit-based recruitment ensures that research systems are able to select from the widest possible pool of talent, thereby generating excellence and fostering mobility. More than 200 universities and research institutes are actively engaged in the 'HR Excellence in Research' exercise, and the vast majority are reviewing their recruitment processes. The use of the EURAXESS Jobs Portal to advertise research positions across the EU also represents a substantial step forward and has helped to match supply and demand across borders. However, the principles of open recruitment extend well beyond the right to know about and apply for positions. Around 40% of EU researchers indicated that they were 'dissatisfied' with open recruitment practices at their institution. In some countries the share was more than $50\%^{19}$.

2012 saw a growth in divergence in innovation performance among Member States. In this environment, coupled with cuts to research budgets in the countries most affected by the financial crisis, open recruitment and career progression become all the more important to create the conditions for more balanced growth across Europe.

A co-ordinated effort is needed by Member States and institutions to ensure that all research positions are subject to open, transparent and merit-based recruitment practices.

Differences continue to exist between Member States concerning the portability of grants and access to national grants. Few Member States report that their national funding mechanisms provide for portability of grants. Access to national grants and fellowships is often hampered for non-residents except where such funding serves the interest of the national research system. Although several initiatives²⁰ have been adopted, their impact remains limited across the EU.

Member States should remove barriers preventing the implementation of access to, and portability of, national grants, and research funding organisations must intensify cooperation to facilitate the process.

Fast-track immigration can act as a decisive factor in attracting the best global talent to Europe. In March 2013, the Commission proposed a recast²¹ of the 'Scientific Visa Directive' that will set clearer time limits for national authorities to decide on applications, and provide researchers with greater opportunities for mobility and access to the labour market after their stay.

¹⁹ CSWD "ERA Facts and Figures", pp. 21-22.

i.e. 'Money follows Researcher' and 'Money follows Cooperation Line'

http://ec.europa.eu/dgs/home-affairs/e-library/documents/policies/immigration/study-ortraining/docs/students_and_researchers_proposal_com_2013_151_en.pdf

Europe has relatively few researchers employed in industry while at the same time it trains an increasing number of PhDs. Although the nature of doctoral training is diversifying and more graduates embark on careers outside of academia, many are ill-prepared for the labour market.

Progress can be observed in several Member States although the challenge remains in the wider roll-out in terms of reach, financing and sustainability and the engagement of industry in PhD training, notably to encompass all of the Principles for Innovative Doctoral Training, as endorsed by the Council²². Moreover, a number of Member States have made good use of structural funds to support the training of doctoral candidates.

Member States, research funding and research performing organisations are encouraged to promote a wider uptake of the innovative doctoral training principles, including, where appropriate, through use of the European Structural and Investment Funds.

To help widen participation in ERA, the Commission is proposing the establishment of "ERA Chairs" under Horizon2020 to support universities and other research institutions to achieve the level of research excellence required to be competitive at international level. A pilot call was launched under FP7 to which more than 100 institutions responded.

GENDER EQUALITY AND MAINSTREAMING IN RESEARCH

European research still suffers from a substantial loss, and inefficient use, of highly skilled women, and from a lack of gender dimension in research content. If the number of female PhD graduates has grown significantly in recent years in practically all sectors, women in research remain a minority and the number of women heads of institutions in the higher education sector is very low²³.

In terms of policy initiatives, the picture in Member States remains very heterogeneous. Gender equality is generally regulated at the level of overall labour market provisions. Few Member States appear to have specific provisions to ensure gender equality within their legal framework for research. In half of the Member States incentives are developed to encourage young women to embrace a scientific career and support female research careers. Fewer Member States set targets particularly for gender balance in groups and committees. Very few encourage institutions to adopt and implement Gender Equality Plans²⁴.

Little attention is given by Member States to the integration of the gender dimension in national research programmes, although appropriately addressing both women and men's needs, behaviours and attitudes, may enhance the quality and relevance of research and innovation outputs.

Member States should implement comprehensive strategies of structural change to overcome gender gaps in research institutions and programmes.

In FP7, the Commission has funded the setting up and implementation of gender equality plans in research performing organisations. In 2013, the ERA-NET GENDERNET will be launched to support cooperation between Member States and Associated Countries.

In Horizon 2020, the European Commission will continue supporting structural change in research institutions. Compared to FP7, gender equality and the gender dimension in research

Commission SWD "ERA Facts and Figures", p.26.

Council conclusions on the modernisation of higher education, 11/2011, http://register.consilium.europa.eu/pdf/en/11/st16/st16746.en11.pdf

She Figures 2012: women represent 46% of EU PhD graduates, 33% of researchers, 20% of senior academic staff; gender unbalance is more striking in decision-making, where 15.5 % of heads of institutions and 10% of rectors in HEI are women.

http://ec.europa.eu/research/science-society/document library/pdf 06/she-figures-2012 en.pdf

and innovation content will be more systematically operationalised at the various stages of the Horizon 2020 programmes.

OPTIMAL CIRCULATION AND TRANSFER OF SCIENTIFIC KNOWLEDGE

Open access to publicly funded research results

Knowledge is essential in ERA. Publicly funded knowledge must be available for researchers and the private sector, to enhance the knowledge base, diminish regional discrepancies and promote innovative solutions to societal challenges.

Unrestricted and free of charge access to publications is backed by a growing number of universities, research centres and funding agencies across Europe. Almost all Member States have set up legal and administrative conditions in support of Open Access to publications, and some of them are also promoting Open Access to data²⁵.

Member States should continue deploying efforts in implementing Open Access to publications, and continue setting an adequate policy framework for Open Access to data, while taking into consideration IPR issues, notably in the case of private sector involvement in research.

Horizon 2020 is leading by example, by making Open Access to research publications mandatory for the funding of research and innovation at EU level.

Digital dimension of ERA

Digital means are essential for knowledge creation, access and transfer. Some Member States have already taken action to promote digital ERA in order to facilitate seamless online access for research resources, services and collaborations²⁶.

All Member States should ensure that conditions are in place to support: seamless online access to digital research services for collaboration, computing and accessing scientific information; the federation of electronic identities for researchers, which facilitates researchers' cross-border access to services and resources; and harmonised access and usage policies for e-infrastructures and digital research services in order to enable collaborations by multinational research consortia with both public and private partners.

Knowledge transfer and open innovation

Knowledge transfer is an ERA key area where governments and stakeholders are very active, considering its crucial role in the economy, notably for recovery. While these supportive efforts in Member States are commendable, national measures are still fragmented, which hampers, in turn, overall open innovation and knowledge transfer efficiency at national level²⁷. Strategies which provide structure, stimulate, facilitate and as such ensure that public research contributes to open innovation and knowledge transfer, have an important role to play in the knowledge-based economy.

Member States need to further define, implement and assess national knowledge transfer strategies to deliver a structural and cultural change in the research and innovation system and as such increase the economic and social impact of research.

Science and innovation policy have become more and more interconnected. Scientific knowledge is increasingly produced in a dynamic collaborative manner, which in turn leads to

²⁵ Commission SWD "ERA Facts and Figures", p. 28 26

idem p. 32 27

idem p. 29-30

valuable innovation and mitigates transaction costs. To support the process, the Commission is currently developing a comprehensive policy approach for open innovation and knowledge transfer and will consult stakeholders on it.

INTERNATIONAL COOPERATION

The external dimension of ERA²⁸ is intrinsic to its development.

The achievements of ERA in pooling resources and creating critical mass, facilitating knowledge development, transfer and circulation and establishing an open labour market for researchers., will help make Europe an attractive location for globally mobile researchers and research and innovation investments.

Better coordination of national policies will allow more efficient and coherent representation of European research and innovation in the world and increase its visibility and impact. This in turn will strengthen Europe's influence in the development of common global principles (e.g. in the areas of research integrity peer review, promotion of gender equality and the gender dimension in research, research careers, IPR and open access to publicly funded research publications) to facilitate international cooperation in research and innovation and to create a global level playing field.

3. CONCLUSION AND NEXT STEPS

The 2013 Progress Report shows that implementing the ERA agenda is key to making research and innovation activities more efficient, and to contribute to smart, sustainable and inclusive growth. However, it also shows that the European research and innovation landscape is still fragmented and it identifies barriers that prevent Europe from fully enjoying a unified ERA in which researchers, scientific knowledge and technology circulate freely²⁹.

For this, it is important for Member States to fully adhere to the ERA priorities, since they remain the primary actors for introducing the key ERA reforms in their national research systems. The European Semester is a powerful instrument for Member States to coherently include ERA priorities within the broader context of reforms towards increased research and development investment and economic recovery.

In view of strategic and more informed interaction with Member States, the Council has confirmed ERAC's role to achieving ERA³⁰ and to provide input to the Commission's annual reporting and fully exploit synergies with the European Semester. For this, it is crucial for Member States to continue and, where necessary, intensify their support to the monitoring mechanism to have the best possible foundations for the full assessment of progress in 2014.

In the context of the reinforced ERA Partnership, interaction between national authorities and stakeholders should be better anchored and made explicit in most of the Member States. The research Stakeholder Organisations which signed the Joint Statement with the Commission should be an example of interaction between them and their members in the direction of ERA. They are expected to report on their progress by the end of this year, to enhance their collaboration and when relevant, to increase their effort for joint actions in support of ERA.

The Commission will seek to enhance its contribution to ERA through Horizon 2020 which, next to national public research funding available in 28 Member States and Associated Countries, will be one important financial pillar for delivering ERA. It is also important that

COM(2012(497), http://www.consilium.europa.eu/uedocs/cms_data/docs/pressdata/en/intm/137346.pdf

²⁹ TEFU, art 179

Council Resolution on the advisory work for ERA, 31/5/2013

Member States incorporate the ERA agenda in their use of European structural and investment funds (ESIF).

It is the Commission's responsibility to contribute to the overall ERA policy debate and implementation. It will continue to support mutual learning and exchange of good practice between Member States, to develop a better understanding and appreciation of national research and innovation policies in the broader European Semester context of research and innovation investment and economic development³¹.

Support to the completion of ERA from the Council, European Council, European Parliament, EESC and CoR remains crucial to ensure the bridge with stakeholder society at large, national Parliaments and regions. The Commission will therefore ensure that a proper interinstitutional dialogue is maintained.

A full assessment of the progress will be made in 2014, to establish whether the reinforced European Research Area Partnership for Growth and Jobs was sufficient to complete ERA, as called by the European Council³².

EUCO 2/1/11

In 2013 mutual learning seminars took place on competitive funding and synergy between Structural Funds and Horizon 2020. A seminar supported by the EC is foreseen to address national strategies to train sufficient researchers to meet the national R&D targets

FLICO 2/1/11



Brussels, 20.9.2013 SWD(2013) 333 final

1/5

COMMISSION STAFF WORKING DOCUMENT

EUROPEAN RESEARCH AREA FACTS AND FIGURES 2013

Accompanying the document

REPORT FROM THE COMMISSION TO THE COUNCIL AND THE EUROPEAN PARLIAMENT

EUROPEAN RESEARCH AREA PROGRESS REPORT 2013

{COM(2013) 637 final}

EN EN

Table of Contents

1.	. FOREWORD	5
2.	. INTRODUCTION	9
3.	. EFFECTIVENESS IN NATIONAL RESEARCH SYSTEMS	9
	PUBLIC RESEARCH FUNDING	10
	PROJECT AND PERFORMANCE BASED RESEARCH FUNDING	13
	NATIONAL RESEARCH AND INNOVATION STRATEGIES	14
	USE OF PEER REVIEW CRITERIA/EX-ANTE EVALUATION	14
	SMART SPECIALISATION	15
4.	. TRANSNATIONAL CO-OPERATION AND COMPETITION	16
	Transnational co-operation	16
	Compatible rules for transnational co-operation	17
	RESEARCH INFRASTRUCTURES	18
	Roadmaps and funding	18
	Access to RI	19
5.	. OPEN LABOUR MARKET FOR RESEARCHERS	21
	OPEN, MERIT BASED AND TRANSPARENT RECRUITMENT	21
	ATTRACTIVE CAREERS	22
	MOBILITY	22
	Accessibility and portability of grants	23
	Social security and visa procedures for mobile researchers	23
	EURAXESS	24
	Academia-industry mobility	24
	Innovative doctoral training	24
6.	. GENDER	26
7.	. KNOWLEDGE CIRCULATION	28
	OPEN ACCESS TO PUBLICATIONS AND DATA	28
	Knowledge transfer	29
	DIGITAL ERA	32
8.	. CONCLUSIONS	34
9.	. LIST OF ACRONYMS	35
10	0. GLOSSARY	37
G	GRAPH 1: TOTAL GBAORD AS A SHARE OF GROSS DOMESTIC PRODUCT IN THE EU AND MAXIMUM A	
<u></u>	SHARE IN THE EU MEMBER STATES	
U.	GRAPH 2: SHARE OF TOTAL GENERAL GOVERNMENT EXPENDITURES ALLOCATED TO GBAORD IN THE MAXIMUM AND MINIMUM SHARE IN THE EU MEMBER STATES	
G	GRAPH 3: EVOLUTION OF SHARE OF TOTAL GENERAL GOVERNMENT EXPENDITURES ALLOCATED TO G	
	THOSE MS AND AC WHOSE SHARE IS EQUAL OR HIGHER THAN THE EU SHARE IN 2011	
G	Graph 4: Evolution of share of total general government expenditures allocated to ${ m G}$	
	THOSE MS WHOSE SHARE IS LOWER THAN THE ELU SHARE IN 2011	

GRAPH 5: SLOPE OF LINEAR REGRESSION FOR THE EVOLUTION OF SHARE OF TOTAL GENERAL GOVERNMENT	
EXPENDITURES ALLOCATED TO GBAORD IN TWO PERIODS: 2002-2011 AND 2007-2011	12
GRAPH 6: SLOPE OF LINEAR REGRESSIONS FOR THE EVOLUTION OF TOTAL GENERAL GOVERNMENT EXPENDITURE	ES
AND GBAORD BETWEEN 2007-2011 (BASE 2007, IN EUROS)	13
GRAPH 7: PROJECT-BASED PUBLIC FUNDING OF RESEARCH AND DEVELOPMENT ACTIVITIES	14
GRAPH 8: SYSTEMATIC USE OF APPROPRIATENESS AND EXCELLENCE AS EVALUATION CRITERIA WHEN FUNDING	
ORGANISATIONS WHICH RESPONDED TO THE ERA SURVEY USE PEER REVIEW (IN PERCENTAGE OF	
ORGANISATIONS)	15
GRAPH 9: NATIONAL PUBLIC FUNDING TO TRANSNATIONALLY COORDINATED RESEARCH BY CATEGORY, 2010(1)
(AS A % OF TOTAL NATIONAL GBAORD)	16
GRAPH 10: SHARE OF FUNDING ORGANISATIONS IMPLEMENTING CO-OPERATION ACTIVITIES WITHOUT EU	
FRAMEWORK PROGRAMME, INCLUDING THOSE IMPLEMENTING RESEARCH AGREEMENTS	17
GRAPH 11: BARRIERS PREVENTING FUNDING OR PARTICIPATION IN THE CONSTRUCTION, DEVELOPMENT AND/OR	
OPERATION OF A RESEACH INFRASTRUCTURE INCLUDED IN THE 2010 ESFRI ROADMAP OR TO THE EUROPE	AN
STRATEGY FOR PARICAL PHYSICS OF CERN (PERCENTAGE OF FUNDING ORGANISATIONS)	19
GRAPH 12: TYPE OF DIFFICULTIES IDENTIFIED BY RESEARCH PERFORMING ORGANISATIONS WHICH HAVE	
PROBLEMS WHEN TRYING TO ACCESS RESEARCH INFRASTRUCTURES OF PAN-EUROPEAN INTEREST	
(PERCENTAGE OF ORGANISATIONS)	20
GRAPH 13: SHARE OF UNIVERSITY-BASED RESEARCHERS HAVING COMPLETED THEIR PHD WITH EXPERIENCE OF	
WORKING AS A RESEARCHER OUTSIDE ACADEMIA FOR A PERIOD OF AT LEAST THREE MONTHS	24
GRAPH 14: ACTIVITIES IMPLEMENTED IN CONNEXION WITH GENDER ISSUES BY RESEARCH PERFORMING	
ORGANISATIONS (PERCENTAGE OF ORGANISATIONS)	27
GRAPH 15: SUPPORT TO OPEN ACCESS BY FUNDING ORGANISATIONS AND IMPLEMENTATION BY RESEARCH	
PERFORMING ORGANISATIONS (PERCENTAGE OF ORGANISATIONS)	29
GRAPH 16: SUPPORT TO DIFFERENT KNOWLEDGE TRANSFER ACTIVITIES BY FUNDING ORGANISATIONS	
(PERCENTAGE OF ORGANISATIONS)	31
GRAPH 17: BARRIERS TO THE DEVELOPMENT AND IMPLEMENTATION OF KNOWLEDGE TRANSFER ACTIVITIES	
EXPERIENCED BY RESEARCH PERFORMING ORGANISATIONS (PERCENTAGE OF ORGANISATIONS)	32
GRAPH 18: PROVISION OF DIGITAL RESEARCH SERVICES BY RESEARCH PERFORMERS (PERCENTAGE OF	
ORGANISATIONS)	33

1. FOREWORD

Europe has a long tradition of excellence in the fields of research and development as well as in innovation. However, to achieve lasting economic recovery and to tackle grand challenges, Europe needs the very best research with the highest impact. This requires more transnational cooperation and more competition within the EU research systems, because of the scale of efforts needed, and because it provides higher added value, creates more jobs and improves Europe's competitiveness at global level.

This is the rationale behind the proposal for a European Research Area (ERA) which was reiterated in a Commission Communication of 17 July 2012 on 'A reinforced European research area partnership for excellence and growth'. The European Commission wants to see researchers, research institutions and businesses move, compete and co-operate across borders more intensively.

Since 2000, Member States (MS) and other involved Associated Countries (AC) have made substantial progress in achieving the ERA. However, more can be done, as acknowledged by the Council on 11 December 2012, which stressed the importance of stepping up the progress across the Union. The Council welcomed the Commission's proposal for a reinforced partnership between Member States, stakeholder organisations (SHO) and the European Commission to make progress on the priorities identified in the ERA Communication. As conditions for success, the Council invited Member States to identify their national reforms and actions needed to achieve the ERA, according to their national specificities, and to present them in their National Reform Programmes starting from the 2013 European Semester. The Council also considered that achieving the ERA requires monitoring of ERA progress in close connection with the European Semester, and invited the Commission to establish a robust ERA monitoring mechanism.

This ERA Progress Report is the first outcome of the ERA monitoring mechanism. It presents the degree of advancement in each of the five priorities identified in the ERA Communication. The overview of advancement was obtained through the identification and analysis of different national policy measures fostering ERA – in place or well advanced in their development – as well as of the implementation of ERA by Research Performing Organisations (RPOs) and Research Funding Organisations (RFOs). The state of advancement also considers the support provided to ERA by the representative stakeholder organisations which signed a joint statement with the Commission as well as through actions by the Commission.

The report is accompanied by Country fiches which present the state of play for each ERA priority as identified so far in Member States and selected Associated Countries. The fiches also indicate new measures when they were mentioned in the 2013 National Reform Programmes and/or identified during the country visits. A list of the most important policies and initiatives identified so far is presented in Country fiches annexes. This first attempt to identify the state of play should not be considered as a static document but constitutes a first presentation of the state of play in ERA. It is expected to be completed and harmonized in

future editions of the ERA Progress Report with the help of Member States and Associated Countries.

The ERA Facts and Figures 2013 is based on different sources of information:

- First of all, contributions and comments by national authorities provided in very short deadlines - on the policy context and different measures identified by the Commission: they were extremely valuable to present the best possible overview of the situation in the ERA.
- The 2013 National Reform Programmes submitted by the Member States in the context of the European Semester were essential sources of information: ERA related structural reforms contribute to create the conditions to reaching the 3% target of Gross Domestic Product dedicated to Research and Development by 2020.
- Country missions undertaken by the Commission's services to analyse EU Member States' programmes of economic and structural reforms: they helped for identification, discussion and awareness raising of ERA priorities with national authorities.
- Eurostat: official statistics were used where relevant.
- Specific analysis of the implementation at national level of the ERA Communication priorities¹, carried out by the Joint Research Centre² with the support of independent national experts: they were a primary source of information.
- Research Funding Organisations' (RFOs) and Research Performing Organisations' (RPOs) responses to the "2012 Survey of State of Play of the implementation of ERA"³: RFOs and RPOs made a strong effort to respond to the ERA survey 2012 carried out by DG RTD. The results provide a detailed (even if partial) perspective on how ERA is being implemented at operational level.
- Contributions by Stakeholder Organisations which participate in the ERA Platform
 (the European Association of Research and Technology Organisations (EARTO),
 European Universities Association (EUA), the League of European Research
 Universities (LERU), NordForsk and Science Europe (SE)): they were useful to
 identify their on-going efforts in support of ERA.

1

http://erawatch.jrc.ec.europa.eu/erawatch/opencms/information/reports/era_reports/, detailed in JRC-IPTS (2013) ERA Communication Synthesis Report.

² European Commission, Joint Research Centre, Institute for Prospective Technological Studies

A thorough presentation of the ERA State of Play survey can be found in Euroepean Commission (2013). ERA SURVEY 2012 - State of Play concerning the ERA priorities in Research Funding and Research Performing Organisations - Overview of main results - http://ec.europa.eu/research/era/pdf/2012surveyresults_en.pdf

- Consolidated contribution to the ERA survey by seven EIROforum members (EIROs)⁴ (CERN, Conseil Européen pour la Recherche Nucléaire; EFDA-JET: European Fusion Development Agreement: Joint European Torus; EMBL: European Molecular Biology Laboratory; ESO: European Southern Observatory; ESRF: The European Synchrotron Radiation Facility; EU.XFEL: European XFEL and ILL: The Institute Laue-Langevin): it highlighted the state of play in these intergovernmental initiatives.
- Researchers' report 2012⁵: it constitutes a valuable source of information on the situation in each Member State affecting researchers.
- The MORE2 Survey⁶: It provided insights on mobility and careers of more than 10,000 individual researchers in European Higher Education Institutes surveyed by the study.
- She Figures 2012⁷: it presents data with respect to gender in research.
- ERAWATCH Country Analytical Reports (2012)⁸: it provided elements for identifying the state of play.
- Preliminary inputs from an Expert Group launched to support the implementation of the ERA Communication by Member States and the European Commission and from the Study on the "Analysis of the ERA state-of-play in Member States and Associated Countries: focus on priority areas": they help clarify the scope and potential of some actions.
- Finally, Commission services' contributions: this ERA Progress Report mobilised all services implementing specific components of the ERA policy.

One final word on the quantitative identification of the State of Play. Whenever possible, results from quantitative official sources were used in this report. However, they are not fully adequate to provide a precise indication of the state of advancement in the implementation of the different ERA actions. This motivated the Commission to launch an ERA survey 2012 in order to identify evidence.

Most national authorities provided the full list of public research funding and/or performing organisations, which in some cases was completed with public organisations participating in the 7th Framework Programme as well as other sources. Authorities in these organisations were invited to respond to the ERA survey 2012. Of the 10,500 institutions that were

7

The European Space Agency (ESA) is a large organisation, spanning a wide range of activities, only a subset of which can be counted as science. Thus, it was concluded that it would be extremely challenging to provide an ESA input to the fundamentally science-oriented ERA survey in a coherent, meaningful, and accurate way, particularly given the very limited timescale available.

 $http://ec.europa.eu/euraxess/pdf/research_policies/121003_The_Researchers_Report_2012_FINAL_RE\ PORT.pdf$

http://ec.europa.eu/euraxess/index.cfm/services/researchPolicies

http://ec.europa.eu/research/science-society/document library/pdf 06/she-figures-2012 en.pdf

⁸ http://erawatch.jrc.ec.europa.eu/

addressed, 3,450 responded and many more contacted the Commission to justify their lack of answer to the survey (i.e. private institutions, non-autonomous organisations, merged with another institution, etc.) This response rate can be considered as quite high, given the voluntary nature of the exercise, the short delay to provide responses and the amount of information required.

The results presented in this report should be considered with caution, as they only reflect a partial situation, the one in those institutions which responded to the ERA survey⁹. In the case of RFOs, they reflect the situation in 108 RFOs managing 14% of total EU GBAORD¹⁰ (Government budget appropriations or outlays for research and development). In the case of research performing organisations, the results reflect the situation in 1,319 public organisations, mobilising around 1.2 million¹¹ research staff in Europe. In the case of Associated Countries, the results concern, in the case of RFOs, nine organisations in five countries, and in the case of RPOs, 77 organisations in eight countries¹².

.

Moreover, the ERA survey reflects only partially the situation in Germany as German authorities presented a separate document on ERA progress.

Government budget appropriations or outlays for research and development abbreviated as GBAORD, are a way of measuring government support for research and development activities. GBAORD include all appropriations (government spending) given to R & D in central (or federal) government budgets. Provincial (or State) government posts are only included if the contribution is significant. Local government funds are excluded. The share of GBAORD managed by RFOs in the European Union is not known.

According to Eurostat, the total number of research staff (headcount) in the government and higher education system in 2010 was 2.1 million.

As mentioned above, the presentation of the methodology and results can be found in European Commission (2013) ERA SURVEY 2012.

2. Introduction

The 2012 European Research Area Communication¹³ defines ERA as a unified research area open to the world based on the Internal Market, in which researchers, scientific knowledge and technology circulate freely and through which the Union and its Member States strengthen their scientific and technological bases, their competitiveness and their capacity to collectively address grand challenges. Based on analysis of the strengths and weakness of Europe's research systems and the overall objective of inducing lasting step-changes in Europe's research performance and effectiveness by 2014, the Communication defined five priorities:

- More effective national research systems including increased competition within national borders and sustained or greater investment in research
- Optimal transnational co-operation and competition defining and implementing common research agendas on grand-challenges, raising quality through Europe-wide open competition, and constructing and running effectively key research infrastructures on a pan-European basis
- An open labour market for researchers to ensure the removal of barriers to researcher mobility, training and attractive careers
- Gender equality and gender mainstreaming in research to end the waste of talent which we cannot afford and to diversify views and approaches in research and foster excellence
- Optimal circulation, access to, and transfer of, scientific knowledge including via digital ERA to guarantee access to, and uptake of, knowledge by all.

Completing ERA will bring efficiency, quality and impact gains as well as new opportunities for all Member States and Associated Countries. It is an opportunity for less well-performing countries to take responsibility for reforming their research systems, driving a process of smart specialisation, and helping to close the innovation divide.

For each priority, the Communication identified actions to be taken at all levels: national, institutional and Commission's. The report presents the state of play in the five ERA priorities.

3. EFFECTIVENESS IN NATIONAL RESEARCH SYSTEMS

Open national-level competition is crucial to deriving maximum value from public money invested in research. It involves allocating funding through open calls for proposals, evaluated by panels of leading independent domestic and non-domestic experts (peer review), which incites researchers to reach internationally-competitive levels of performance. It also implies assessing the quality of research-performing organisations and teams and their outputs as a

_

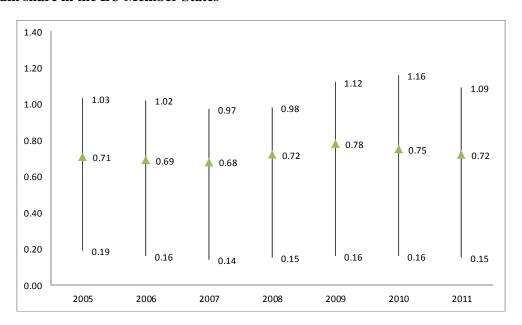
¹³ COM(2012)392 final

basis for institutional funding decisions (peer review can form a part of such assessment) and in the long-term lead to organisational change. While the balance between these two approaches may vary, they should be at the core of research funding decisions at national and regional level in order to overcome divergences in performance across the EU. Careful planning of smart specialisation is also an important component of effectiveness, as it allows to make the most out of public investments.

PUBLIC RESEARCH FUNDING

Total Government Budget Appropriations or Outlays for R&D (GBAORD) in the EU have declined in relative terms since 2009¹⁴, to reach 0.72% of Gross Domestic Product (GDP) in 2011 (Graph 1). However, in nine MS and Croatia the share was above the EU total, whilst in five others the shares were below half (0.36%) of the EU share.

Graph 1: Total GBAORD as a share of Gross Domestic Product in the EU and maximum and minimum share in the EU Member States

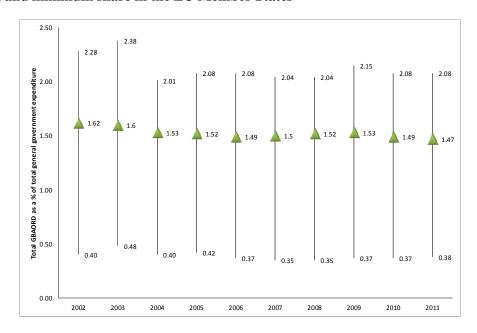


Source: Eurostat

Public effort in the European Union on research (measured as the share of total general government expenditures allocated to GBAORD) has also been declining in relative terms since 2009 to reach 1.47% in 2011 (Graph 2).

¹⁴

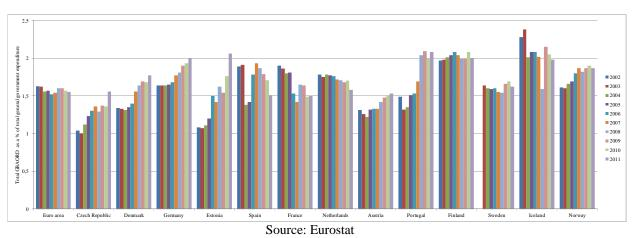
Graph 2: Share of total general government expenditures allocated to GBAORD in the EU and maximum and minimum share in the EU Member States



Source: Eurostat

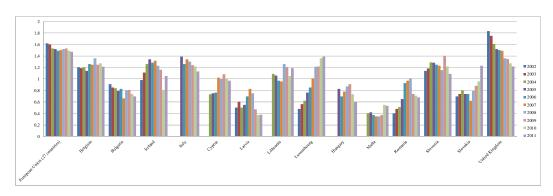
The situation varies among MS. Graph 3 shows the evolution since 2002 in those countries which were above or equal to the effort at EU level in 2011. Some MS continously increased their efforts whilst in other MS they were stable or declining.

Graph 3: Evolution of share of total general government expenditures allocated to GBAORD in those MS and AC whose share is equal or higher than the EU share in 2011



Half of MS are in the group of countries whose share was below the EU effort in 2011 and in most cases the share is declining (Graph 4)

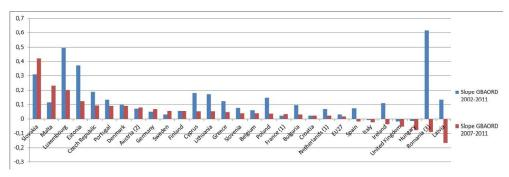
Graph 4: Evolution of share of total general government expenditures allocated to GBAORD in those MS whose share is lower than the EU share in 2011



Source: Eurostat

The slope of linear regressions¹⁵ of the efforts on R&D for the periods 2002-2011 (2002=1) and 2007-2011 (2007=1) shows that in several cases the slopes are decreasing, implying that less budgetary efforts are given to R&D (Graph 5). This may probably reflect difficult budgetary contexts in some of the MS. However, these results should be considered with care, as they do not take into consideration the indirect support to R&D through tax incentives, which in 2009 were estimated to represent up to 0.14% of GDP¹⁶ in the best case.

Graph 5: Slope of linear regression for the evolution of share of total general government expenditures allocated to GBAORD in two periods: 2002-2011 and 2007-2011



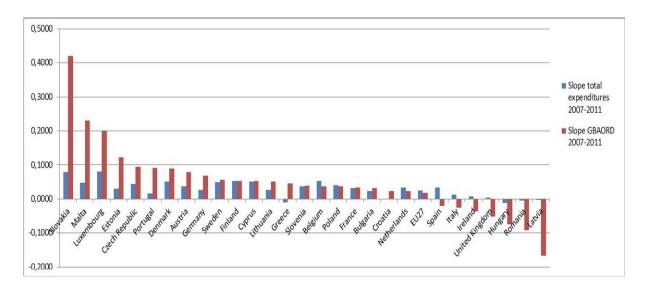
Source: DG RTD on the basis of Eurostat data. The analysis reflect the slopes between 2002-2011 with the exception of Malta (2004-2011); Sweden (2003-2011); Cyprus (2004-2011); Lithuania (2004-2011); Greece (2002-2008); Poland (2004-2009); France (2002-2005); Netherlands (2002-2005); Italy (2005-2011) and Hungary (2005-2011) and for the period 2007-2011 with the exception of Greece (2007-2008); Poland (2007-2009) and Croatia (2008-2011)

The comparison of the slopes of the linear regressions of the changes in total government expenditures and GBAORD for the period 2007-2011 (2007=1) shows that in some cases, the effort on R&D is increasing more rapidly than total government expenditures whilst in other cases it decreases even when total expenditures are growing.

Estimated using Least squares method.

Source DG Research and Innovation - Economic Analysis Unit based on OECD data. The estimates are available for only six Member States.

Graph 6: Slope of linear regressions for the evolution of total general government expenditures and GBAORD between 2007-2011 (base 2007, in Euros)



Source: DG RTD on the basis of Eurostat data. The analysis reflects in the case of GBAORD the period 2007-2011 with the exception of Greece (2007-2008); Poland (2007-2009) and Croatia (2008-2011).

Budget cuts are mostly affecting research performing organisations with either short-term consequence, e.g. reductions in researchers' salary as well as temporary interruptions of R&D support measures, or, in very few countries, long-term implications, e.g. cuts in institutional funding¹⁷. Fiscal consolidation at the expense of R&D will probably endanger future growth and job creation.

PROJECT AND PERFORMANCE BASED RESEARCH FUNDING

All countries allocate research funding through competitive calls for projects. However the exact proportion is not available through official sources (Graph 7). Institutional funding is increasingly linked with the assessment of research performance. Based on current assessment and information provided by MS, at least 21 MS have provisions to link part, or all, institutional funding with performance. New and/or improved provisions have been proposed in 2013 in at least five MS.

Forthcoming IPTS ERA Communication Synthesis report

Graph 7: Project-based public funding of research and development activities

Source: OECD Nesti. Observations reflect the situation in 2008, with the exception of Austria and Denmark (2009) and Finland (2010).

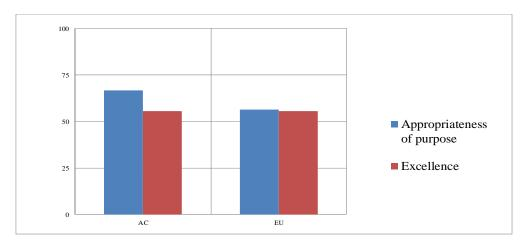
NATIONAL RESEARCH AND INNOVATION STRATEGIES

Based on current assessment and information provided by MS, in 21 MS a strategy for research and development as well as innovation has been adopted. In many cases they highlight the importance given to competition for funding and the importance of bridging knowledge generation with innovation. In some cases they are very comprehensive, including several measures which address the objectives of the ERA priorities, in some other cases they focus more specifically on the links between research and innovation. Based on current assessment and information provided by MS, at least twelve national strategies have been proposed and/or adopted in 2013. Some strategies are being aligned with the strategic priorities identified in Horizon 2020.

USE OF PEER REVIEW CRITERIA/EX-ANTE EVALUATION

The use of peer review raises the transparency and quality of the allocation of research funding in the ERA. The situation varies among MS on the type of evaluation criteria used for the peer review and on the inclusion of international experts in the review panels. In all MS (with two exceptions) there are provisions for using the core principles for international peer review, (nine of them explicitly adopted these criteria since 2012). Survey results show that a share of responding funding organisations throughout the EU apply both "Appropriateness" (relevance) and "Excellence" as evaluation criteria. EIROs always utilise international peer-review in the assessment of proposals and/or experiments and the selection is based on excellence.

Graph 8: Systematic use of appropriateness and excellence as evaluation criteria when funding organisations which responded to the ERA survey use peer review (in percentage of organisations)



Source: ERA survey 2012.

Ethical and integrity criteria are used systematically in the evaluation of proposals by 43% of the funding institutions which responded to the ERA survey 2012 in current EU MS, whilst they were 55% in AC.

There are little or no "formal" provisions for mobilising international experts systematically in MS.

SMART SPECIALISATION

Smart Specialisation Strategies (RIS3) in Research and Innovation (R&I) will be essential elements of effectiveness in the coming years. This new innovation policy concept has been designed to promote the efficient and effective use of public investment in research, essential in the ERA, notably in times of economic crisis. Its goal is to boost regional innovation in order to achieve economic growth and prosperity, by enabling regions to focus on their strengths. Smart specialisation Strategies will drive Structural Fund investments in R&I as part of the future Cohesion Policy's contribution to the Europe 2020 jobs and growth agenda.

Two out of three SHO partners in the ERA platform are developing actions to help their constituency in the design of smart specialisation strategies. EUA is producing guidelines for developing region-universities strategies for research and innovation, with the objective of informing future implementation of EU structural/regional funds. LERU has participated in the development of the white paper "Teaming for excellence" providing considerations on how to demonstrate the benefits of, and success factors in, teaming efforts. The Commission has produced a revised version of the "Annex III: a practical approach to RIS3 and its (self-) assessment" of the "Guide to research and innovation strategies for smart specialisation". The approach is intended to provide practical tools to policy-makers, experts and practitioners working at both national and regional level on how to approach the process of establishing research and innovation strategies for smart specialisation and to assess them.

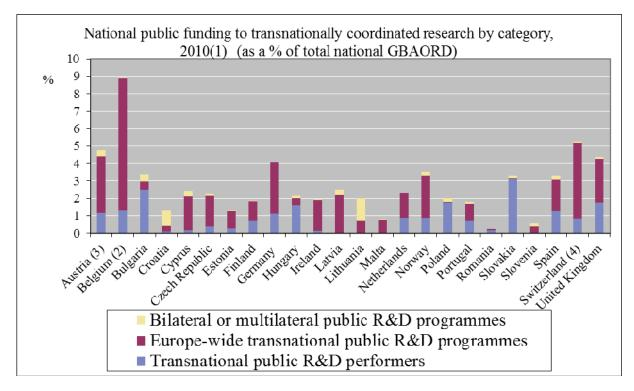
4. TRANSNATIONAL CO-OPERATION AND COMPETITION

Transnational co-operation and notably joint programming, has a large range of benefits. Joint activities mobilise cross-border complementarities and allow carrying out large scale research, which cannot be addressed by a single country. Joint activities also potentially contribute to enhance efficiency and attractiveness of the European Research Area. The EU needs to act coherently to achieve the scale of effort and impact needed to address grand challenges with the limited public research funds available. MS and AC also need to facilitate co-operation between funding organisations by adopting compatible funding rules and selection processes for the implementation of joint activities.

TRANSNATIONAL CO-OPERATION

According to experimental - or pilot – statistics gathered by Eurostat, the 2010 R&D budget directed towards transnational coordinated research was 3.79% on average (based on data provided by 21 MS), with variations among the different countries (Graph 9).

Graph 9: National public funding to transnationally coordinated research by category, 2010(1) (as a % of total national GBAORD)



Source: Eurostat

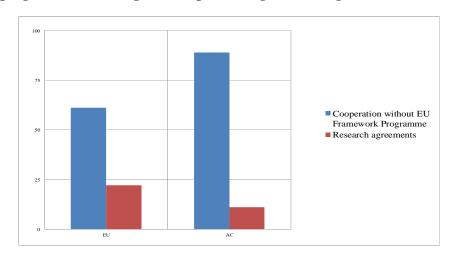
Notes: (1) Experimental data; (2) BE: data of some regional authorities in Belgium are probably not included; (3) AT: federal or central government only; (4) CH: data for 2009; uses 2008 GBAORD as denominator.

Transnational cooperation is supported by the EU Framework Programme: the 28 MS have received approximately 29.4 billions Euros and AC 2.9 billions Euros of EC contribution during the period of 2007-2012. FP funding represents on average 60 Euros per head of population.

The Commission is co-funding with national authorities five Article 185 Initiatives and continues facilitating the preparation of Strategic Research Agendas by Joint Programming Initiatives. All ten joint programming initiatives have developed joint activities, five JPIs have adopted Strategic Research Agendas and seven will have launched joint calls by the end of 2013.

Based on current assessment and information provided by MS and SHO, cross border research cooperation is carried out directly by at least 26 MS, either through bilateral or multilateral agreements or other specific types of transnational cooperation model (Open research area in Europe for the Social Sciences, large-scale programmes funded jointly by the Nordic countries and NordForsk, through real common pots; Lead agency such as D-A-CH, etc.). However, it is not possible yet to assess the importance of each of these actions. The ERA survey 2012 results point out that around 60% of responding funding organisations participate in one or more types of cooperation modality, without the involvement of the EU Framework Programme. A larger share is observed in AC (Graph 10).

Graph 10: Share of funding organisations implementing co-operation activities without EU framework programme, including those implementing research agreements¹⁸



Source: ERA survey 2012

Transnational co-operation is implemented by all EIROs.

COMPATIBLE RULES FOR TRANSNATIONAL CO-OPERATION

Compatible national funding rules to make transnational cooperation more effective are implemented by at least nine MS (based on current assessment and information provided by MS). They have set up provisions to promote and facilitate cross-border interoperability of national programmes. Based on current assessment and information provided by MS, at least 11 MS allow mutual recognition of evaluations that conform to the core principles of international peer-review (notably those evaluations which were carried out by the European Research Council) as basis for national funding decisions. The ERA survey 2012 results

Respondents were asked: Does your organisation participate in research agreements other than those mentioned above (i.e. LEAD agency, Money follows co-operation and Money follows researchers)?

indicate that more than 80% of responding funding organisations share eligibility criteria, that around 30% of them implement common priorities and common selection decisions, whilst around 20% face problems when trying to implement common priorities, common eligibility criteria and common funding rates.

SHO partners in the ERA platform are taking action to foster transnational co-operation and competition. Science Europe is producing a "tool-kit" with a guidance document to support the implementation of cross-border collaboration. Science Europe is also investigating the potential to expand an "International Co-investigators' initiative. NordForsk has identified four priority areas for Nordic cooperation and for realising ERA, among which the development of joint research initiatives and international cooperation. Since 2005 it has used the common pot funding mechanism for transnational initiatives, creating added value by high quality processes, identifying jointly agreeable topics, which Nordic research financiers are willing to commit to. In 2012, they included topics such as for example education for tomorrow, eScience, etc. EUA and EARTO have been providing evidence and advice to ERAC on the enhancement of cross border cooperation. EUA and its European Platform of Universities in Energy are working with EIT KIC Inno-Energy to develop a new partnership entitled UNI-SET to tackle the "energy" grand challenge.

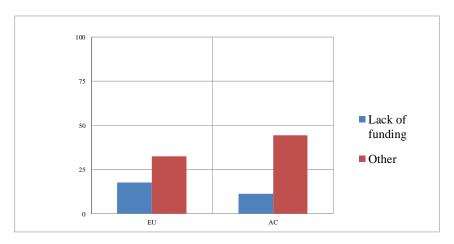
RESEARCH INFRASTRUCTURES

ROADMAPS AND FUNDING

Excellent research depends upon world-class facilities and research infrastructures (RIs), including ICT-based e-infrastructures (eRIs). Such RIs attract talent and stimulate innovation and business opportunities. eRIs in particular enable increasingly data-intensive collaborative research by geographically dispersed teams. The challenges are to ensure national commitments to the implementation of the ESFRI Roadmap, achieve maximum value-formoney from investment at all levels, overcome obstacles to the construction and operation of RIs and ensure access for researchers to RIs across Europe.

Based on current assessment and information provided by MS, all MS participate in the development of at least one of the RI identified by ESFRI. 18 MS contributed to fund one or more infrastructure projects listed in ESFRI and cofunded by FP7. MS and AC also fund the development and operations of EIRO. Based on current assessment and information provided by MS, national roadmaps for the development of national research infrastructures have been identified and/or are being implemented by a majority of MS (in at least 24 MS) of which at least 16 link them explicitly with ESFRI. At least 13 MS mention in their national roadmaps their contribution to funding of ESFRI. Other MS contribute to the funding of ESFRI, but it is not always possible to identify their contribution. At least seven MS have specific provisions for the development of e-infrastructures. Among funding organisations which answered the ERA survey 2012, around 20% fund the development of ESFRI. They indicate that they do not contribute more because of lack of funding and/or other reasons (Graph 11).

Graph 11: Barriers preventing funding or participation in the construction, development and/or operation of a Reseach Infrastructure included in the 2010 ESFRI Roadmap or to the European Strategy for Parical Physics of CERN (percentage of funding organisations)



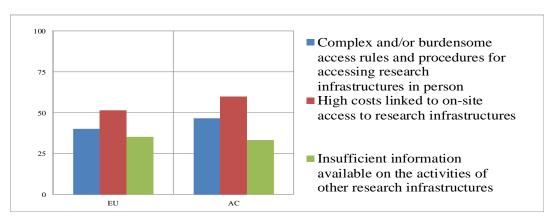
Source: ERA survey 2012.

ACCESS TO RI

The conditions for accessing RIs depend on the characteristics and specificities of each infrastructure. Based on current assessment and information provided by MS, at least 11 MS have provisions to facilitate access to RI. EIROs provide access (in some cases free of charge) to research infrastructures through different modalities: participation to research experiments, bilateral and multilateral agreements, visitors programmes and/or peer review calls for proposals.

Almost 60% of research performers which answered the ERA survey 2012 indicate that their researchers require access to research infrastructures of pan-European interest. Survey results indicate that around 37% of research performers requiring access to RI experience problems. The reasons are mainly complex access rules, high costs and/or insufficient information available on the RI (Graph 12).

Graph 12: Type of difficulties¹⁹ identified by research performing organisations which have problems when trying to access research infrastructures of pan-European interest (percentage of organisations)



Source: ERA survey 2012.

The Commission has developed a first draft of the Charter of Access within the framework of the ESFRI Implementation Group which will be presented to the ESFRI Executive Board in October 2013. The Commission will also launch in Horizon 2020 training and awareness activities on RIs as well as calls to promote access to RIs of pan-European interest. It will continue facilitating and supporting the preparation, implementation, long-term sustainability and efficient operation of the research infrastructures identified by ESFRI and other worldclass research infrastructures. Moreover, the Commission launched in 2012 the process of assessing the ESFRI projects by a high level assessment expert group in terms of (managerial and financial) maturity and possible implementation by 2015. The report of this high level group, expected in September 2013, will identify areas per project where support would be needed in order to facilitate implementation. ESFRI will complement the assessment with a scientific evaluation aiming at a prioritisation of the ESFRI Roadmap. Using this basis, the Commission will discuss with MS on possible follow up actions to facilitate implementation of the ESFRI Projects. Two SHO partners in the ERA platform are also active in the field of RI. Science Europe has launched a working group on Research Infrastructures. NordForsk has identified among its four priority areas for Nordic cooperation the development of research infrastructures, linking funding instruments with the joint use of, and access to, RIs.

Respondents having answered "yes" to the question Research may sometimes involve the use of cutting edge research infrastructures, which require means beyond the capacities of a single organisation. Does your organisation require access to such infrastructure(s) in your field(s) of research? And "yes" to Do researchers from your organisation face difficulties in accessing research infrastructures (including infrastructures of pan-European interest)? were asked to identify the barriers: 1. Insufficient information available on the activities of other research infrastructures; 2. Complex and/or burdensome access rules and procedures for accessing research infrastructures in person; 3. High costs linked to on-site access to research infrastructures; 4. Complex access rules and protocols for remote access; 5. Intellectual property rights issues; 6. The rules for accessing confidential data vary among the research infrastructures, thus preventing access to some of them; and 7. Other.

5. OPEN LABOUR MARKET FOR RESEARCHERS

A genuinely open and attractive European labour market for researchers is an essential factor for the successful completion of the European Research Area. The barriers to the free circulation of researchers across borders and sectors are well-known: a lack of open, transparent, merit-based recruitment, reduced access to and the portability of national grants, social security and pension issues, visa problems, skills mismatch between academic training and private requirements, and uncertain career paths and development. Significant progress has been made in recent years. MS have introduced a range of measures, programmes, strategies and legislative acts to address the barriers and train researchers to create the conditions to meet their national R&D target. A series of EU policy initiatives such as the development of the EURAXESS network, the "Scientific Visa Directive", a Human Resources Strategy for Researchers based on the Charter and Code, and Principles of Innovative Doctoral Training have also contributed to this progress. However, a number of challenges remain and a coordinated effort by the Commission, MS and institutions is needed to remove remaining obstacles, in particular practices, to researcher mobility, training and attractive careers.

OPEN, MERIT BASED AND TRANSPARENT RECRUITMENT

Open, merit based and transparent recruitment ensures that research performers are able to select the best researchers from the widest possible pool of talents, thereby fostering mobility opportunities for innovation and more generally contribute to the advancement of ERA.

The implementation modalities of open recruitment vary among the countries. So far, EURAXESS data shows an increase from 7,500 job advertisements in 2010 up to 36,500 in 2012. This excellent progress, which is helping to match demand and supply across borders, is due to concerted efforts by the Commission, several MS and institutions to ensure that a much larger proportion of research vacancies are posted on the portal, e.g. the inclusion of vacancies from major job providers such as Naturejobs and Galaxie.

A comprehensive review of more than 100 universities or research institutes who have gained the "HR Excellence in Research" logo reveals that more than 90% had reviewed, or were in the process of reviewing, recruitment processes²⁰. Institutions were typically encouraging staff to involve at least three people in selection panels, including a representative from HR, having a gender balance on panels and creating a policy/guideline for recruitment panels to adhere to, including external experts as well as training all staff involved in the process. EIROs open their vacancies to any nationality.

The MORE2 Survey²¹ shows that around 40% of researchers associated to European Higher Education Institutes were 'dissatisfied' with the extent to which research job vacancies are publicly advertised and made known by their institution. This average masks significant differences between countries (the range goes from 22% to 69%). The Commission is

http://www.vitae.ac.uk/CMS/files/upload/Vitae-HR-Strategies-for-researchers-Report-2013.pdf

http://ec.europa.eu/euraxess/index.cfm/services/researchPolicies [forthcoming]

carrying out a study in 2013 to determine the current situation with regard to recruitment policies and practices in each MS and to consider the feasibility and appropriateness of possible further measures to boost the level of open recruitment.

2012 saw a growth in divergence in innovation performance among MS. In this environment, coupled with cuts to research budgets in the countries most affected by the financial crisis, open recruitment and career progression become all the more important to create the conditions for more balanced growth across Europe extending the spread of excellence.

ATTRACTIVE CAREERS

MS and AC continue to support the implementation of the Code and Charter (C&C) which aim to improve researchers' working conditions. As of June 2013, more than 480 organisations from 35 countries in Europe and beyond have explicitly endorsed the principles underlying the C&C, many of them are membership or umbrella organisations. Level of institutional endorsements of the C&C principles continues to grow.

The Commission's Human Resources Strategy for Researchers (HRS4R) focuses on the practical implementation of the C&C principles. Award of the 'HR Excellence in Research' logo²² recognises institutional progress in implementing C&C principles. Currently, some 230 organisations are members of the Strategy Group. So far 148 organisations have received the logo, half of them within one country, reflecting the enabling framework provided by national authorities. EIROforum members have Human Resources strategies well aligned with the C&C.

With the HRS4R now reaching a critical mass of involvement, the Commission has decided to build upon this work through a feasibility study into a quality certification of Human Resources in public research institutes. SHO partners in the ERA platform encourage their members to engage in the HRS4R process by organising working groups, high level discussions and workshops, launching surveys, and improving guidelines.

MOBILITY

The researcher population is highly mobile internationally. Around 31% of EU post-PhD researchers have worked abroad (EU or worldwide) as researchers for more than three months at least once during the last ten years²³. In some MS, the proportion is higher. Furthermore, the mobility experience is largely positive. At EU level, 80% of internationally mobile researchers believe mobility had (strongly) increased the advancement of their research skills and 62% the quality of their research publications.

MS have put in place various measures to remove obstacles to researchers' mobility. These include reforms in the higher education sectors linked to the Bologna process. In 2010 the average EU-27 shares of non-national doctoral candidates coming from another Member State

MORE2 Survey 2012

http://ec.europa.eu/euraxess/index.cfm/rights/strategy4Researcher

or from outside the EU²⁴ was 8% and 20% respectively. A comprehensive overview including examples of good practice can be found in the Commission's Researchers Report 2013.

A 'Task Force on Highly Mobile Workers', composed of representatives from different Commission services, was set up at the end of 2012. Its task is to define elements as to who should be regarded as a 'highly mobile worker' and to identify legal, administrative and practical barriers for such workers. This work will provide a prioritised list of barriers. Three categories of 'highly mobile workers' will be addressed: artists and culture professionals, international researchers and international transport workers. The document will serve as a basis for discussion and reflection on the problems and challenges faced by such workers with regard to their social protection, working conditions and in dealing with national, regional or local administrations.

ACCESSIBILITY AND PORTABILITY OF GRANTS

The modalities in support of the implementation of accessibility to and portability of national grants vary among MS and AC. Several regional initiatives such as the 'Money follows Researcher' and the 'Money follows Cooperation Line' schemes have been adopted.

SOCIAL SECURITY AND VISA PROCEDURES FOR MOBILE RESEARCHERS

Mobile researchers face obstacles related to social security, including pensions systems, as well as visa granting procedures. The Commission continues to support stakeholders in setting up pan-European supplementary pension fund(s) for researchers. It has helped to create a Task Force, made up of representatives of various employer organisations, whose role is to investigate the feasibility of setting up a multi-country Retirement Savings Vehicle (RSV) that can be used to provide retirement benefits to professionals employed by research organisations throughout the EEA. The Task Force will make a proposal based on its findings by the end of 2013.

Fast-track immigration is an important consideration for internationally mobile researchers and is thus an important factor in helping attract the best global talent to Europe. In March 2013, the Commission proposed a recast of the Scientific Visa Directive²⁵ that will set clearer time limits for national authorities to decide on applications; provide researchers with greater opportunities to access the labour market during and after their stay, and facilitate mobility within the EU. The proposed Directive is under negotiation by the European Parliament and Council.

SHO partners in the ERA platform have launched a set of activities to address mobility: studies to investigate mobility patterns, surveys, working groups and participation in Commission's activities.

Source: Eurostat education statistics. More detailed information on the EU and on the different Member States can be found in the Researchers' Report 2013 [http://ec.europa.eu/euraxess/index.cfm/services/researchPolicies].

In 2005, the Council adopted the Scientific Visa Directive to reduce obstacles to the entry and residence in the EU of third-country nationals.

EURAXESS

EURAXESS continues to play a key role for researchers wishing to pursue their careers in Europe. More than 200 EURAXESS Service Centres in 40 European countries are responding to the increasing demand for information and assistance (150,000 queries in 2012). The Commission will explore the possibility of rolling out an Industry User Interface for business users tailored to the needs of business users across Europe.

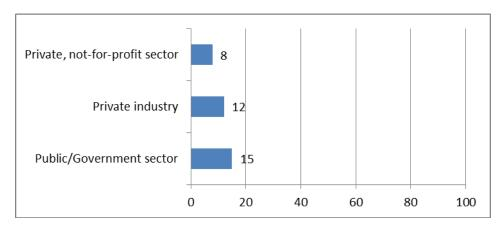
EURAXESS Links continue to support European researchers in the US, Japan, China, India, ASEAN region and, as of 2013, Brazil and Canada. Its mandate has recently been extended to include promoting Europe as an attractive place for international researchers. For example, EURAXESS Links Information Officers act as intermediates between the non-EU country and a EURAXESS Service Centre, thus speeding up the provision of information.

ACADEMIA-INDUSTRY MOBILITY

MS have put in place various measures to boost partnerships between universities, research institutions and private companies and to better align the skills acquired with the skills needed. These include the implementation of joint projects, commercialisation programmes, research traineeships in companies, inter-sectoral mobility programmes and industrial PhD programmes.

The MORE2 survey shows that EU-wide, relatively few researchers have experience of working in private industry. While 23% of PhD researchers had work experience as researchers outside academia during their PhD, only 4% of researchers were active in industry. During the post-doctoral career stages, 12% of university-based researchers had worked for at least three months in industry (Graph 13).

Graph 13: Share of university-based researchers having completed their PhD with experience of working as a researcher outside academia for a period of at least three months



Source: MORE2 Survey 2012

INNOVATIVE DOCTORAL TRAINING

Europe has relatively few researchers employed in industry, making up only 45% of total researchers compared with 78% in the US, 74% in Japan and 62% in China. At the same time

Europe continues to train an increasing number of PhDs (115,000 graduated in 2010²⁶). Although the nature of PhD training is diversifying and the majority of PhD graduates embark on careers outside of academia, early stage researchers are often inadequately informed about career paths outside of academia and have insufficient experience in industry and other relevant employment sectors. Only one in ten early-stage researchers reported receiving training in entrepreneurship or intellectual property rights during their PhD. As a response, the Commission worked with experts from industry, academia, and national research ministries to prepare seven Principles for Innovative Doctoral Training²⁷, to foster excellence and a critical mindset and provide young researchers with transferable skills and exposure to industry and other employment sectors. The Council of Ministers has endorsed these principles and has called on MS and universities to provide financial support.

This year, experts designated by the Commission are visiting a number of doctoral schools in order to learn how to further spread the use of these principles. The EUA Council for Doctoral Education plays a key role by bringing together vice-rectors, deans and heads of doctoral schools from all over Europe to develop and improve doctoral education within European universities through the dissemination of best practices, advocacy and research. SHO partners in the ERA platform are also tackling innovative doctoral training through the development of position papers, summer school training, conferences, and funding instruments.

²⁶ 27

6. GENDER

European research still suffers from a substantial loss and inefficient use of highly skilled women, and from a lack of gender dimension in research content. Furthermore too few women are in leadership positions or involved in decision-making. In 2010, women represented 46% of EU PhD graduates, 32.4% of researchers, 19.8% of senior academic staff. Gender unbalance is more striking in decision-making, where only 15.5 % of women are heads of institutions and 10% are rectors in the higher education sector²⁸.

Concerning the labour market, the MS must apply the provisions of the Directives on gender equality established at EU level. Specifically in the field of research, MS use different mechanisms to promote gender equality. Based on current information provided by MS²⁹, measures, incentives and/or strategies for gender equality are in place in at least 18 MS to various degrees. Among them, targets are set in at least 10 MS, specific legislation for gender equality in research is in place in at least five MS and four MS require action plans for gender equality at the level of research performing organisations. Some MS (at least 4) report the inclusion of a gender dimension in research programmes. Several MS (at least 13) have legal provisions requesting a minimum share of females in evaluation and recruitment panels.

Awareness programmes to attract girls to science and women to research are enforced by more than one third of MS (by at least 10, based on current assessment and information provided by MS). Four out of the five SHO partners in the ERA platform have implemented actions addressing gender issues: adoption of internal policy and position papers, round tables, guidelines, working groups and dedicated sections in surveys. EIROs also implement a variety of actions to improve gender balance.

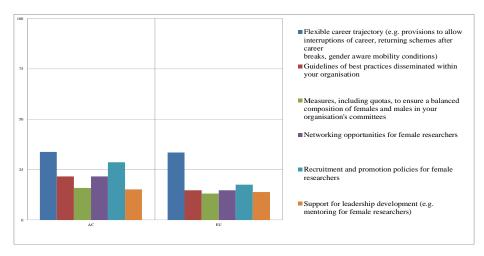
Among the universities and research performing organisations which responded to the ERA survey 2012 ("responding organisations" for short), the "median" share of women in recruitment panels is 40% while in research evaluation committees it is slightly above 30%. The ERA survey 2012 results also show that among the activities implemented in connection to gender issues, half of the responding organisations in the EU are implementing work-life balance measures and more than 30% allow for flexible career trajectories. Less than 20% apply recruitment and promotion policies and provide support leadership development for female researchers. Slightly over one tenth have guidelines of best practices and networking opportunities for female scientists. The share is somewhat higher in AC than in MS, mainly because of the strong initiatives of the Nordic countries (Graph 14). About 23% of the responding organisations have drawn up a gender equality plan or strategy. More than half of the responding organisations in the EU have targets for achieving gender equality and around one third support / request audits of existing procedures in order to identify gender bias.

²⁰¹⁰ data from She Figures 2012 - except for researchers: Eurostat data showing a decrease of 0.5 % points from 2009 - http://epp.eurostat.ec.europa.eu/portal/page/portal/science_technology_innovation/data/main_tables

In many countries universities have a high degree of autonomy, notably when implementing genderrelated policies at the institutional level. This implies that identifying and monitoring the measures may be difficult.

Around 20% of the responding organisations include a gender dimension in research and innovation content of programmes, projects and studies.

Graph 14: Activities implemented in connexion with gender issues³⁰ by research performing organisations (percentage of organisations)



Source: ERA survey 2012.

The FP7 Science in Society work programme provides support to universities and research organisations to set up and implement gender equality (GE) plans. Up to now, 11 projects are funded involving around seventy research organisations and universities. The incoming ERA-NET project GENDER-NET has been designed as a key initiative helping Members States and AC to join forces to address common challenges for gender equality in research and innovation.

In the Commission Proposal for Horizon 2020, the EC is committed to promote effectively gender equality and the gender dimension in research content, including them in its programmes.

Respondents were asked: There is an array of activities which may be implemented in connection with gender issues. Which of the following activities were implemented by your organisation in 2011? 1. Recruitment and promotion policies for female researchers; 2. Measures, including quotas, to ensure a balanced composition of females and males in your organisation's committees (involved in recruitment, career progression, or in evaluation of research programmes or projects); 3. Flexible career trajectory (e.g. provisions to allow interruptions of career, returning schemes after career breaks, gender aware mobility conditions); 4. Work-life-balance measures (e.g. parental leave, flexible working arrangements for researchers); 5. Support for leadership development (e.g. mentoring for female researchers); 6. Networking opportunities for female researchers; 7. Guidelines of best practices disseminated within your organisation; 8.Other.

7. KNOWLEDGE CIRCULATION

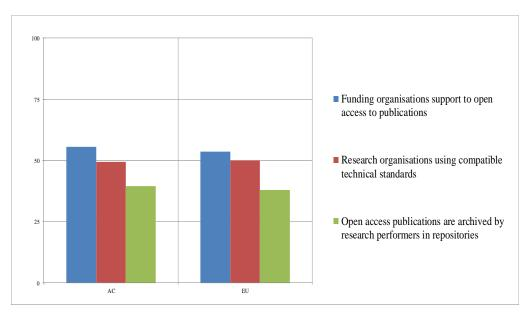
To complete ERA, knowledge needs to circulate freely and effectively, in order to improve the efficiency and impact of research and innovation. Three aspects must be considered to facilitate the circulation of knowledge. First, scientists, research institutions, businesses and citizens should be able to easily access, share and use existing scientific knowledge. Second, Open Innovation should be promoted by more and better links between research, business and education, and in particular by knowledge transfer between public research institutions and the private sector. Third, effective collaborative research processes should be facilitated by implementing a digital ERA which allows researchers to profit from seamless online access to e-infrastructure and digital research services for collaboration, computing and accessing scientific information (e-Science).

OPEN ACCESS TO PUBLICATIONS AND DATA

Open Access to publicly funded scientific content is increasing in Europe and is expected to have strong economic and social benefits. The process among MS is gradually yet visibly gaining importance, while it has gained significant ground among the research community and research administrators throughout Europe and the rest of the world. Almost all MS (at least 25, based on current assessment and information provided by MS) have set up the legal and administrative context in support to Open Access. At least eight have measures in place which foster Open Access to both publications (including the development of repositories) and data. The rest (at least 17 MS) concentrate their support on Open Access to publications, of which nine support the development of repositories.

The ERA survey 2012 results show that half of responding funding organisations are supporting Open Access to publications and data, as well as the use of compatible technical standards for publications, while almost 40% fund the development of repositories for publications (Graph 15). Green Open Access seems to be the preferred modality supported by responding funding organisations. Among responding research performing organisations, around 50% indicated that their publications are in Open Access, and almost 50% of research performing organisations have compatible data repositories. A similar situation is observed in the case of AC.

Graph 15: Support to open access by funding organisations and implementation by research performing organisations³¹ (percentage of organisations)



Source: ERA survey 2012.

The Commission has launched actions to support MS's networking on Open Access and to train researchers in the use of Open Access. Besides, a group of national reference points on Open Access has been identified to facilitate dialogue with MS. Open Access to publications will also be supported by Horizon 2020 and a pilot action on Open Access to data will be launched in the same context. SHO partners in the ERA platform - following Science Europe's initiative - are in close dialogue among themselves, learned societies and publishers. EIROs endorse open access to research results obtained utilising public funding.

KNOWLEDGE TRANSFER

In the area of knowledge transfer all MS have taken action to bridge the gap between academia and industry. A recent Commission funded Knowledge Transfer study³² shows that Knowledge Transfer policy is generally accepted as an important issue in Europe. The vast majority of countries (90%) said that national and regional governments promote policies and procedures for the management of Intellectual Property resulting from public funding. The study indicated that throughout the EU a strong emphasis is put on the development of capacities and skills in research performing organisations, whereas the development of Knowledge Transfer strategies has not yet received the same support (although this was

_

Funding organisations were asked: Does your organisation support open access to publications (i.e. online and free access to publications) as part of its institutional and/or project-based funding? while research performers were asked: Does your data repository follow technical standards that make it compatible with other repositories (ISO standards, OPENAire)? and Does your organisation archive the open access publications in a repository?

Knowledge Transfer Study 2010-2012. This Commission funded study monitored the status of implementation of the European Commission's "Recommendation on the management of intellectual property in knowledge transfer activities and Code of Practice for universities and other public research organisations" from 2008

advised in the 2008 'Commission IP Recommendation³³'). Whilst a larger share of countries (41%) reported that "universities and other PROs are legally required to define KT as a strategic mission", only one fifth (21%) said that "universities and other PROs are legally required to formulate a KT strategy". A quarter (26%) stated that "funding of universities and other PROs depends partly on having a KT strategy". Finally, high KT policy intensity was found³⁴ to go together with high national innovativeness (as measured by the European Innovation Scoreboard) and competitiveness (as measured by the Global Competitive Index).

The three SHO partners in the ERA platform with commitments in this field are encouraging open innovation and knowledge transfer and supporting /funding public-private mobility programmes. EIROs regularly jointly develop many research projects with industry. The Commission is, with the support of a high level Expert Group, developing a comprehensive policy approach on Open Innovation and Knowledge Transfer, for which it will consult stakeholders in 2014.

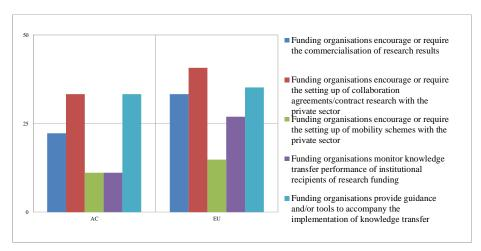
More than 60% of the responding funding organisations to the ERA survey 2012 support knowledge transfer, notably by encouraging or requiring the setting up of collaboration agreements with the private sector and the commercialisation of research results and by providing guidance and tools to accompany the implementation of knowledge transfer. A lower share of organisations is supporting knowledge transfer in AC (Graph 16).

[.]

The Commission Recommendation on the management of intellectual property in knowledge transfer activities and Code of Practice for universities and other public research organisations (2008) recommends that Knowledge transfer is a strategic mission of public research organisations.

The regression analyses correlated KT policy activity with selected national characteristics

Graph 16: Support to different knowledge transfer activities by funding organisations³⁵ (percentage of organisations)

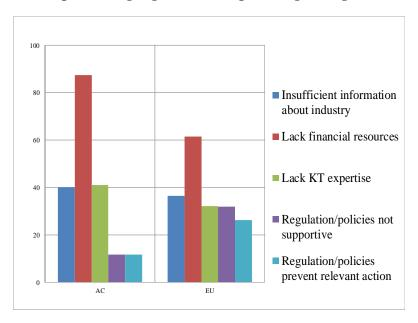


Source: ERA survey 2012

Around 28% of research performing organisations declare facing problems with implementing knowledge transfer, mainly due, for more than 60% of them, to regulations or policies preventing or not supporting it. The results for AC show a more difficult situation (Graph 17).

Funding organisations having answered "yes" to: Does your organisation support knowledge transfer as part of its institutional and/or project-based funding? (Knowledge transfer is the process of transferring the rights to use and exploit knowledge from the sources to those in a position to best exploit it when placing new products and services on the market) were asked to specify the type of activity(ies) supported by the organisation: 1. Our organisation provides guidance and/or tools to accompany the implementation of knowledge transfer; 2. Our organisation encourages or requires the setting up of collaboration agreements/contract research with the private sector; 3. Our organisation encourages or requires the setting up of mobility schemes with the private sector; 4. Our organisation encourages or requires the commercialisation of research results; and 5. Our organisation monitors knowledge transfer performance of institutional recipients of research funding

Graph 17: Barriers to the development and implementation of knowledge transfer activities experienced by research performing organisations³⁶ (percentage of organisations)



Source: ERA survey 2012

DIGITAL ERA

Based on current assessment and information provided by MS, in the area of Digital ERA at least seven countries support a wide range of actions (provision of digital research services, development of e-infrastructures and seamless electronic access), while at least 14 other MS are partly promoting some of the necessary measures (for example, some MS tackle digital services and e-infrastructure while some others are concentrating on e-infrastructure and electronic access). Fifteen MS are members of EDUGain³⁷ and four other MS are in the process of joining it. At least 11 MS have some specific provisions for the implementation of electronic identities for researchers, on top of their participation in EDUGain. The Nordic countries (Denmark, Finland, Iceland, Norway and Sweden), which are members of NordForsk (the only SHO ERA partner committed to promote e-science activities), have signed a 10-year agreement on joint development of advanced IT-services for research. In the first part of 2013 the Commission has implemented a public consultation on Open data infrastructures. EIROs have been actively contributing to and supported the Digital ERA for many years.

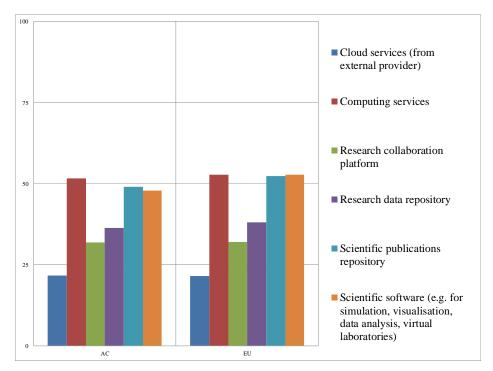
-

The eduGAIN service is intended to enable the trustworthy exchange of information related to identity, authentication and authorisation between the GÉANT (GN3plus) Partners' federations.

Respondents who answered yes to: Has your organisation experienced barriers to the development and implementation of knowledge transfer activities? were asked: If yes, how important are the following barriers? 1. Regulations or policies at national or regional level do not allow to take relevant action; 2. Regulations or policies at national or regional level are not specifically supportive of such development; 3. Insufficient information about potential industry partners; 4. Knowledge transfer is not part of the organisation's mandate; 5. Knowledge transfer is not an important activity within our organisation; 6. Lack of financial resources; 7. Lack of expertise in knowledge transfer; and 8. Other.

Survey results indicate that around 20% of responding funding organisations are funding the development and uptake of digital research services. Among responding research performers, more than 50% of the organisations are already implementing several types of services (repositories, software provision, computing services). The situation is similar among the respondents from AC (Graph 18).

Graph 18: Provision of digital research services by research performers³⁸ (percentage of organisations)



Source: ERA survey 2012.

Over 40 % of responding research performing organisations in the EU are participating in electronic identity federation schemes for researchers³⁹. The share (48%) is higher among respondents in AC.

-

Respondents were asked: Does your organisation provide the following digital research services for researchers? 1. Scientific publications repository; 2. Scientific software (e.g. for simulation, visualisation, data analysis, virtual laboratories); 3. Research data repository; 4. Research collaboration platform, 5. Computing services; 6. Cloud services (from external provider), and 7. Other digital research service.

Respondents were asked: Can researchers from your organisation access digital research services in other organisations by using their own user account (i.e. federated electronic identify)?

8. Conclusions

Several conclusions can be drawn from this ERA Facts and Figures report.

First, overall European budgetary efforts to implement national research seem to be decreasing as a consequence of public budget constraints affecting many EU MS, with notable national exceptions. Both more effective national systems - in which excellence is improved - and sufficient public resources dedicated to research, development and innovation, are now more urgent than ever to create the conditions for future growth and job creation.

Second, different degree of completion of ERA at national level - reflecting national priorities - is observed (presented in the Country fiches). Even if this diversity is one of the strengths of the European research system, there are areas in which more co-ordinated efforts between MS could contribute to improving both European excellence and national effectiveness.

Third, the partnership approach is generating a new momentum for ERA, in which all concerned stakeholders participating in the SHO Platform are moving together for the completion of ERA.

Four, factual monitoring mechanism delivers information for policy making. This first data collection exercise, even if still partial, proves that it is feasible to collect relevant information for ERA policy. It is expected that MS and AC continue to further motivate their stakeholders to provide the necessary information in the future in order to improve the representativeness of results.

9. LIST OF ACRONYMS

AC: Associated countries to the 7th Framework Programme for Research. These include Albania, Bosnia & Herzegovina, Croatia (until 30 June 2012), Faroe Islands, Iceland, Israel, Liechtenstein, Former Yugoslav Republic of Macedonia, Moldova, Montenegro, Norway, Serbia, Switzerland and Turkey

EARTO: European Association of Research and Technology Organisations

EIROs: seven EIROforum members⁴⁰ CERN, Conseil Européen pour la Recherche Nucléaire; EFDA-JET: European Fusion Development Agreement: Joint European Torus; EMBL: European Molecular Biology Laboratory; ESO: European Southern Observatory; ESRF: The European Synchrotron Radiation Facility; EU.XFEL: European XFEL and ILL: The Institute Laue-Langevin

ERA: European Research Area

ERA Platform: in the ERA platform interact the European Commission, the European Association of Research and Technology Organisations (EARTO), European Universities Association (EUA), the League of European Research Universities (LERU), NordForsk and Science Europe (SE)

EUA: European Universities Association

GBAORD: Government Budget Appropriations or Outlays for R&D

GDP: Gross Domestic Product

HRS4R Human Resources Strategy for Researchers

KT: Knowledge Transfer

LERU: League of European Research Universities

MS: Member States of the European Union

NordForsk: The organisation under the Nordic Council of Ministers

PRO: Public Research Organisation

RFO: Research Funding Organisation

RI: Research infrastructures

RSV: Retirement Savings Vehicle

The European Space Agency (ESA) is a large organisation, spanning a wide range of activities, only a subset of which can be counted as science. Thus, it was concluded that it would be extremely challenging to provide an ESA input to the fundamentally science-oriented ERA survey in a coherent, meaningful, and accurate way, particularly given the very limited timescale available.

RPO: Research Performing Organisation (Universities, research centres, hospitals, etc.) public or under private law with public mission

SE: Science Europe

SHO: Stakeholders' organisations

10. GLOSSARY

2010 European Strategy Forum on Research Infrastructure (ESFRI) Roadmap⁴¹: the ESFRI Roadmap identifies new Research Infrastructures of pan-European interest corresponding to the long term needs of the European research communities, covering all scientific areas, regardless of possible location.

Applied research: applied research is also original investigation undertaken in order to acquire new knowledge. It is, however, directed primarily towards a specific practical aim or objective (Source: OECD, 2002).

Article 185 (**Art. 185**): research programmes undertaken jointly by several Member States in which the EU participates, including those undertakings created for the execution of national programmes.

Assessment (within the context of funding allocation): evaluation procedure which analyses the entire institution in terms of input, throughput (processes) and output factors. Among the latter, the assessment may include research performance and may be linked to funding decisions.

Associate country to the EU Framework Programme (AC): Several countries are associated to the implementation of the EU 7th Framework Programme for Research and Technological Development. These include Albania, Bosnia & Herzegovina, Croatia (until 30 June 2013), Faroe Islands, Iceland, Israel, Liechtenstein, Former Yugoslav Republic of Macedonia, Moldova, Montenegro, Norway, Serbia, Switzerland and Turkey.

Basic research: basic research is experimental or theoretical work undertaken primarily to acquire new knowledge of the underlying foundations of phenomena and observable facts, without any particular application or use in view (Source: OECD, 2002).

Call with pre-defined common priorities: a call based on a commonly designed research agenda of a joint programme that limits the proposals to predefined topics).

Cloud services: services to remotely deliver computing and storage capacity to end-users.

Computing services: services enabling researchers to use local or remote computing resources, offered e.g. by High Performance Computers, or distributed grid-or cloud-based computing infrastructures. For example, PRACE and EGI support the development and provision of these services in the EU.

-

http://ec.europa.eu/research/infrastructures/pdf/esfristrategy_report_and_roadmap.pdf#view=fit&pagemode=none

Core principles of peer review⁴²: the principles relate to Excellence, Impartiality, Transparency, Appropriateness for purpose, Efficiency and speed, Confidentiality and Ethical and integrity considerations.

COST (European Cooperation in Science and Technology): one of the longest-running European frameworks supporting cooperation among scientists and researchers across Europe.

Digital services: examples of digital services include scientific repositories, computing services, cloud services (from external provider), scientific software, research collaboration platform, etc.

ERA-NET: action supported by the EU Framework Programme in which national and regional research programmes coordinate research activities in a specific research field through networking of research funding.

European Union (EU): economic and political union of 28 Member States. EU countries are: Austria, Belgium, Bulgaria, Croatia, Cyprus, Czech Republic, Denmark, Estonia, Finland, France, Germany, Greece, Hungary, Ireland, Italy, Latvia, Lithuania, Luxembourg, Malta, Netherlands, Poland, Portugal, Romania, Slovakia, Slovenia, Spain, Sweden and United Kingdom.

EU countries: countries which are part of the EU. These include Austria, Belgium, Bulgaria, Croatia, Cyprus, Czech Republic, Denmark, Estonia, Finland, France, Germany, Greece, Hungary, Ireland, Italy, Latvia, Lithuania, Luxembourg, Malta, Netherlands, Poland, Portugal, Romania, Slovakia, Slovenia, Spain, Sweden and United Kingdom.

EU Framework Programme for Research and Technological Development: EU's main instrument for funding research in Europe. The 7th EU Framework Programme with a total budget of over 50 billion Euros over the period 2007-2013 provides grants to research actors all over Europe and beyond, in order to co-finance research, technological development and demonstration projects. Grants are determined on the basis of calls for proposals and a peer review process.

EURAXESS portal⁴³: portal is a service which provides information and services to mobile researchers, including job vacancies.

European Charter for Researchers and Code of Conduct for the recruitment of researchers⁴⁴: the charter aims at ensuring that the nature of the relationship between researchers and employers or funders is conducive to successful performance in generating, transferring, sharing and disseminating knowledge and technological development, and to the career development of researchers. It outlines a set of general principles and requirements

http://www.vr.se/download/18.2ab49299132224ae10680001647/1315408483304/European+Peer+Review+Guide.pdf

http://ec.europa.eu/euraxess/

http://www.upr.si/fileadmin/user_upload/RK_RS/RK_RS_angleska/am509774CEE_EN_E4.pdf

which specifies the roles, responsibilities and entitlements of researchers as well as of employers and/or funders of researchers. The Code of Conduct for the recruitment of researchers consists of a set of general principles and requirements that should be followed by employers and/or funders when appointing or recruiting researchers. The principles are complementary to those in the European Charter for Researchers.

European Research Council (**ERC**)⁴⁵: The mission of the ERC is to encourage the highest quality research in Europe through competitive funding and to support investigator-initiated frontier research across all fields of research, on the basis of scientific excellence.

Established researcher: researcher who has reached a degree of seniority in the research field.

Evaluation: process of evaluating, after completion, the outcomes, results and impacts of projects, programmes and/or research agendas.

Federated electronic identity: federated electronic identity allows researchers to use their own organisation user account when accessing other organisations' digital services.

Federation (community): group of institutions and organisations that sign up to an agreed set of policies for exchanging information about users and resources to enable access via authentication. Federation can for example be on national level (e.g. Haka in Finland), and these national federations can then join into European-wide community (e.g. EduGAIN)

First stage researcher: researcher who is at the beginning of his career (i.e. junior researchers, PhD candidates, Post-Docs)

Gender dimension in research content: making gender a dimension of research by integrating it as part of research design and process. This entails sex and gender analysis being integrated into basic and applied research.

Gender equality (also known as sex equality or sexual equality) is the goal of equality of genders. Gender equality entails making women's rights equal to men's, and making men's rights equal to women's.

Gold open access: payment of publication costs is shifted from subscribers to the author of an article. Often these costs are supported by the university or the research institute to which the researcher is affiliated or by the funding agency supporting the research.

Grant: research specific grant, with funding associated with setting up a medium- and/or long-term research programme. The term 'grant' used in this survey does not include grants to doctorate candidates for short-term mobility.

Green open access (also known as Green or 'Green' open access model - self-archiving): a version of the article (the final published article or final peer-reviewed manuscript) is archived by the researcher in an online repository before, after or alongside its publication in a journal.

-

http://erc.europa.eu/

Access to the deposited article is often delayed ('embargo period') at the request of the publisher so that subscribers retain an added benefit.

Innovation: technological product and process (TPP) innovations comprise implemented technologically new products and processes and significant technological improvements in products and processes. A TPP innovation has been implemented if it has been introduced on the market (product innovation) or used within a production process (process innovation). TPP innovations involve a series of scientific, technological, organisational, financial and commercial activities (Source: OECD, 2005)

Institutional funding: general funding of institutions with no direct selection of R&D project or programmes (Source: OECD, 2011). There are various formulae for the allocation of institutional funding that consider to a lower or higher extent the research performance. In some cases, institutional funding includes a quota related to number of staff, students etc.

International peer review: the evaluation of research proposals is carried out by at least one international independent external expert, from countries whose funding agency(ies) and researchers do not take part in the joint call.

Invention disclosure: this occurs when a research organisation first discloses its idea to a firm subject to a confidentiality agreement. This takes place before any patent or licencing activity and thus represents an early indicator of future transfer.

Joint call: (single) call for transnational research proposals launched by the common consortium, including all necessary aspects for the implementation and management of the joint call.

Joint Programming Initiative (JPIs): a common initiative aimed at addressing major societal challenges, in order to strengthen Europe's capacity to transform the results of its research into tangible benefits for society and for the overall competitiveness of its economy. Participation of Member States and FP Associated Countries in such an initiative is carried out on a voluntary basis and according to the principle of variable geometry and open access. To date, 10 JPIs have been selected by the High-level Group on Joint Programming (Groupe de programmation conjointe, GPC)

Joint research agendas are multiannual research agendas for a joint programme between EU Member States.

Joint Technology Initiatives (JTIs) address strategic areas where research and innovation are essential to European competitiveness. These public/private partnerships, involving industry, research communities and public authorities, pursue ambitious common research objectives.

Knowledge transfer is the process of transferring the rights to use and exploit knowledge from the sources to those in a position to best exploit it in placing new products and services on the market.

Lead Agency: This procedure foresees that research councils accept the results of the evaluation of international projects done by the 'lead agency' and fund the parts of the project that are being performed in their respective countries (e.g. D-A-CH)

Leading researcher: internationally recognised researcher (e.g. team leaders, management positions, etc.)

Money-Follows-Cooperation Line: this scheme allows small parts of a project funded by one of the participating research councils to be carried out in a different country (overhead costs are, however, excluded)

Money-Follows-Researcher: this scheme enables researchers moving to a research institution in a different country to transfer on-going grant funding to the new institution and continue research activities according to original terms and objectives.

Non-national: person who does not hold the citizenship of a given country.

Non-resident: person who is not residing in a given country.

Open access: refers to the practice of granting free access to research outputs over the Internet, most notably peer-reviewed publications and research data.

Open call: a call which is entirely open and not restricted to a given research field or a call in a given research field (e.g. materials research or chemistry) without limiting the submission of proposals to any predefined topics within this research field)

Peer review: the evaluation of research proposals is carried out by independent external experts based on transparent and evaluation criteria communicated in advance. Peer review can be based on a group of principles: excellence, impartiality and transparency, appropriateness of purpose, efficiency and speed.

Portability of grants: situation in which a researcher who moves to a research institution in a different country may transfer on-going grant funding to the new institution and continue research activities according to original terms and objectives.

Principles for innovative doctoral training⁴⁶: the principles for innovative doctoral training include research excellence, attractive institutional environment, interdisciplinary research options, exposure to industry and other relevant employment sectors, international networking, transferable skills training and quality assurance.

Project-based funding: funding attributed on the basis of a project submission by a group or individuals for an R&D activity that is limited in scope, budget and time (Source: OECD, 2011)

Public-private linkages: within the framework of R&D activities, public-private linkages aim at connecting organisations from the public sector with those in the private sector.

http://ec.europa.eu/euraxess/pdf/research_policies/Principles_for_Innovative_Doctoral_Training.pdf

Examples of linkages include networking and communication activities with the private sector, implementation of research training agreements, structured programmes for placements in the private sector or bilateral agreements.

Public sector: it includes the government and higher education sectors but excludes public-sector corporations which are part of the business enterprise sector, as defined in the Frascati Manual. The higher education sector may include private and public corporations, as well as private not-for-profit organisations as defined in the System of National Accounts (Source: OECD, 2011)

Recognised researcher: researcher who has already engaged in a research career.

Repository: electronic archive for the storage of academic publications, such as peer reviewed scientific articles.

Research and experimental development (R&D): research and experimental development comprise creative work undertaken on a systematic basis in order to increase the stock of knowledge, including knowledge of man, culture and society, and the use of this stock of knowledge to devise new applications (Source: OECD, 2002)

Research collaboration platform: collaboration platform which gathers together scientific resources, tools, data and work management facilities to enable remote collaboration and exchanges between researchers on a specific research topic or working as a research team.

Research evaluation committees are responsible for the evaluation of research projects and programmes. The outcome of the evaluation may be linked to the allocation of research funding and/or other resources.

Research infrastructures: facilities, resources and related services used by the scientific community to conduct top-level research in their respective fields, ranging from social sciences to astronomy, genomics to nanotechnologies. Examples include singular large-scale research installations, collections, special habitats, libraries, databases, biological archives, clean rooms, integrated arrays of small research installations, high-capacity/high speed communication networks, highly distributed capacity and capability computing facilities, data infrastructure, research vessels, satellite and aircraft observation facilities, coastal observatories, telescopes, synchrotrons and accelerators, networks of computing facilities, as well as infrastructural centres of competence which provide a service for the wider research community based on an assembly of techniques and know-how. Cutting-edge research infrastructure makes reference to most advanced, state of the art research infrastructures, requiring important levels of investment for their development and operation.

Researcher: professional engaged in the conception or creation of new knowledge, products, processes, methods and systems and also in the management of the projects. Postgraduate students at the PhD level engaged in R&D should be considered as researchers concerned (Source: OECD, 2002).

Scientific software: software for specific scientific tasks, such as modelling and visualisation of data, or operating specific virtual laboratory experiments. This kind of software can be installed in one institution and also accessed remotely by researchers from other institutions.

Structured innovative doctoral training programmes: these programmes apply the principles for innovative doctoral training (see principles for innovative doctoral training)

Synchronised call: national calls for proposals may be subject to a pan-European selection process of research proposals, where the results of peer review are shared amongst the funding agencies.

SOURCES

OECD (2011): OECD Science, Technology and Industry Scoreboard 2011: Innovation and Growth in Knowledge Economies⁴⁷

OECD (2005): Oslo Manual: Guidelines for Collecting and Interpreting Innovation Data, 3rd Edition⁴⁸

OECD (2002): Proposed Standard Practice for Surveys on Research and Experimental Development, Frascati Manual 2002⁴⁹

⁴⁷

http://www.oecd.org/sti/oecdscience technology and industry score board 2011 innovation and growthink now ledge economies. htm

http://www.oecd.org/innovation/innovationinscience technology and industry/oslomanual guide lines for collecting and interpreting innovation data 3 rdedition. htm

http://www.uis.unesco.org/Library/Documents/OECDFrascatiManual02_en.pdf

European Commission

EUR 26030 EN - European Research Area - Progress Report 2013

Luxembourg: Publications Office of the European Union

2013 — 56 pp. — 17.6 x 25 cm

ISBN 978-92-79-32913-5 doi:10.2777/3450

HOW TO OBTAIN EU PUBLICATIONS

Free publications:

- one copy: via EU Bookshop (http://bookshop.europa.eu);
- more than one copy or posters/maps:
 from the European Union's representations (http://ec.europa.eu/represent_en.htm);
 from the delegations in non-EU countries (http://eeas.europa.eu/delegations/index_en.htm);
 by contacting the Europe Direct service (http://europa.eu/europedirect/index_en.htm) or
 calling 00 800 6 7 8 9 10 11 (freephone number from anywhere in the EU) (*).

(*) The information given is free, as are most calls (though some operators, phone boxes or hotels may charge you).

Priced publications:

• via EU Bookshop (http://bookshop.europa.eu).

Priced subscriptions:

 via one of the sales agents of the Publications Office of the European Union (http://publications.europa.eu/others/agents/index_en.htm). This document presents the state of play in the European Research Area. It includes the description of national policies and actions in support of ERA, and their implementation by research funding and research performing organisations based on the compilation of several sources of information, among which official statistics, information in the National Reform Programmes, country contributions as well as studies and survey results. It provides the background for the ERA Progress Report 2013.

Studies and Reports





doi:10.2777/3450